

KeyTec® TR-FRET Human IgG & Fc detection kit



Introduction

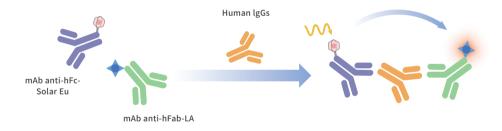
KeyTec® TR-FRET Human IgG/Fc Detection kits use immunoassay method and TR-FRET technology, with operation simplicity, rapidity, high sensitivity, and excellent repeatability. The product line includes two detection kits: KeyTec® TR-FRET Human IgG Detection Kit, based on the sandwich method, and KeyTec® TR-FRET Human Fc Detection Kit, based on the competitive method model. These kits are designed for quantitatively measuring human IgGs and proteins with Human Fc tags, respectively. Wide quantitative range: 2 ng/mL-50,000 ng/mL.

Principle

KeyTec® TR-FRET Human IgG Detection Kit uses a sandwich method, quantitatively measuring human IgGs from the sample, by capturing them between anti-hFab-LA*¹ and anti-hFc-Solar Eu*², resulting in the TR-FRET signal directly proportional to the concentration of IgGs in the standard or sample.

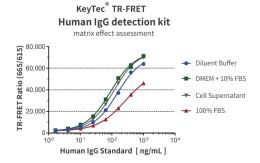
- * 1 KeyTec® TR-FRET LA: Fluorescence Resonance Energy Transfer Acceptor (TR-FRET Acceptor)
- * 2 KeyTec® TR-FRET Solar Eu: Fluorescence Resonance Energy Transfer Donor (TR-FRET Donor)

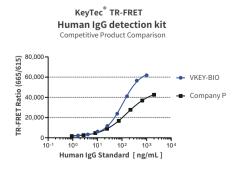
The detection principle of the kit:



Quantitative Range: 2 ng/mL - 900 ng/mL

Incubation Conditions: incubate at room temperature for 2 hours to overnight



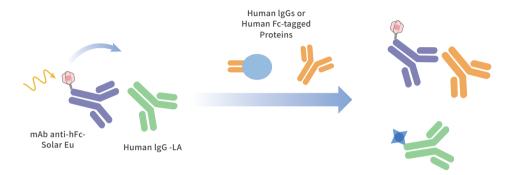




Principle and results

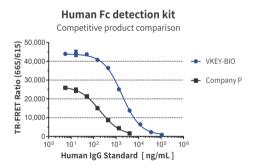
KeyTec® TR-FRET Human Fc Detection Kit uses a competitive method, quantitatively measuring human IgGs or the proteins with Fc tags from the sample. They compete with LA-conjugated human IgG for the binding site of Solar Eu-conjugated anti-human Fc antibody, resulting in a TR-FRET signal inversely proportional to the concentration of IgGs or the proteins with Fc tags in the standard or sample.

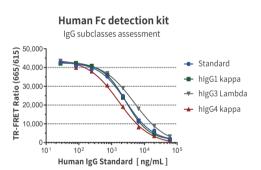
The detection principle of the kit:



Quantitative Range: 50 ng/mL - 50,000 ng/mL

Incubation Conditions: incubate at room temperature for 2 hours to overnight





Product List

e
tests
tests
./vial
tests
) tests
1